23rd Plenary Meetings of the OECD Initiative for Policy Dialogue on GVCs, Production Transformation and Development

Fulfilling International Commitments for Development in LDCs and LLDCs

27-28 November 2024







WELCOME

The Federation of Bangladesh Chambers of Commerce and Industry (FBCCI) is Bangladesh's apex trade organization, playing a pivotal role in consultative and advisory capacity, safeguarding the private sector's interest.

Our Vision is to be the center of excellence in policy advocacy and all matters relevant to trade and investment facilitation from CMSMEs to the largest sector of Bangladesh.





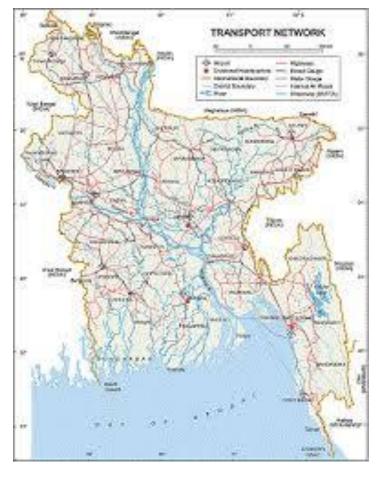
BANGLADESH



The Federation of Bangladesh Chambers of Commerce and Industry (FBCCI) is Bangladesh's apex trade organization, playing a pivotal role in consultative and advisory capacity, safeguarding the private sector's interest.

Our Vision is to be the center of excellence in policy advocacy and all matters relevant to trade and investment facilitation from CMSMEs to the largest sector of Bangladesh.





Area

Population

Export

Import

GDP

: 148,460 km²

: 164.7 million

: US\$ 52.08 Billion

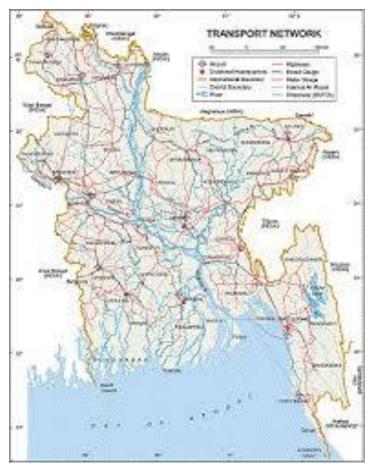
: US\$ 83.68 Billion

: US\$ 460.8 Billion

GDP Growth Rate: 7.25%

GDP Per Capita: US\$ 2828

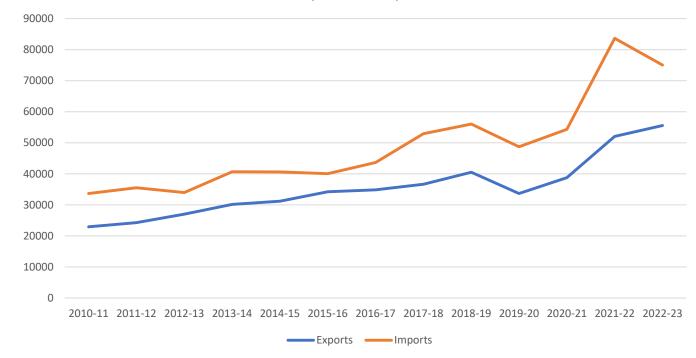




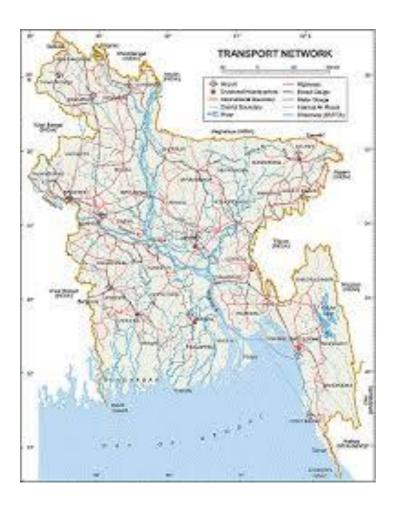
Area : 148,460 km²

Population: 164.7 million

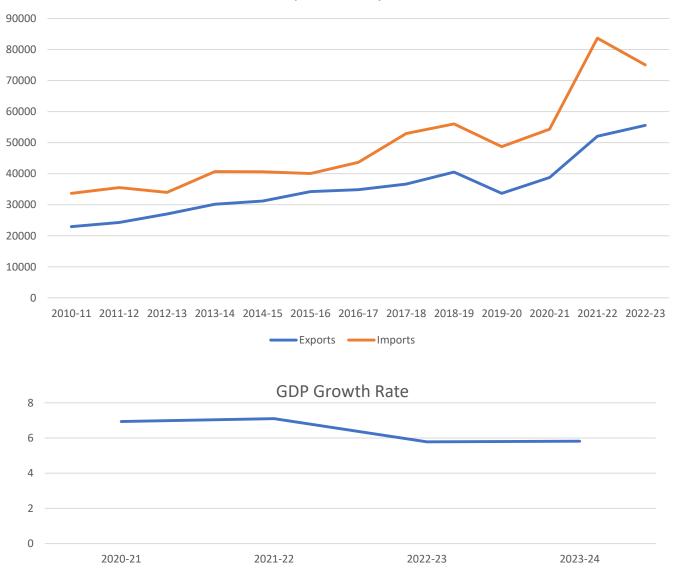
Goods Export and Inport Trend







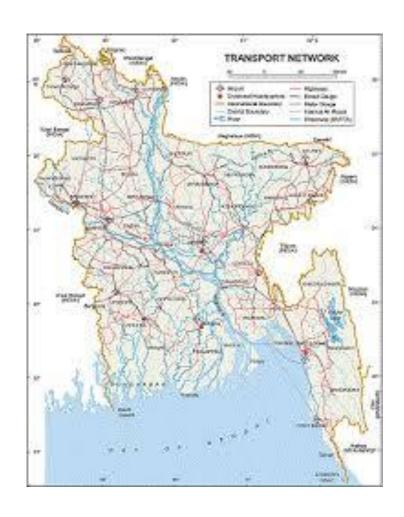
Goods Export and Inport Trend





Inflation seems a big concern now with 10.05% (Monthly Average)

Tightening Measures have been taken to control the high inflation



Bangladesh is going to be Graduated from the LDC status

November, 2026

Challenges:

Lose of ISMs:

- 1. Preferential Market Access for Goods with Flexible Rules of Origin
- 2. Preferential Market Access for Services
- 3. Subsidy Entitlement
- 4. Other S&D treatment under the WTO
- 5. TRIPS Flexibilities for pharmaceutical prodcuts and health cost
- 6. LDC Specific ODA
- 7. Technical Assistance &
- 8. Technology Transfer

Perpetual Inherent Challenging:

Climate change effect Resource mobilization **Dependency on remittances** Concentrated product basket Lower level of trade facilitation Domestic and foreign investment

PTPR of Bangladesh



OECD Development Pathways

Production Transformation Policy Review of Bangladesh

INVESTING IN THE FUTURE OF A TRADING NATION




Launched on September 12, 2023



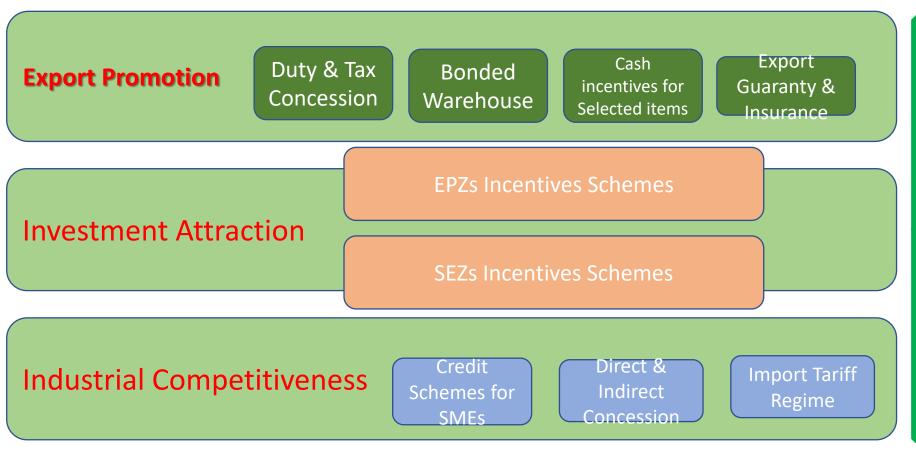






PTPR Recommendations





National Quality Infrastru re

Strengthening Digitization

PTPR of Bangladesh



OECD Development Pathways

Production Transformation Policy Review of Bangladesh

INVESTING IN THE FUTURE OF A TRADING NATION



Investing in

R&D and Innovation will be the key after graduation

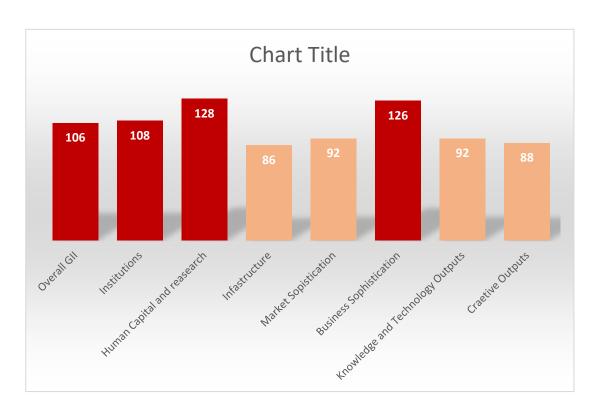


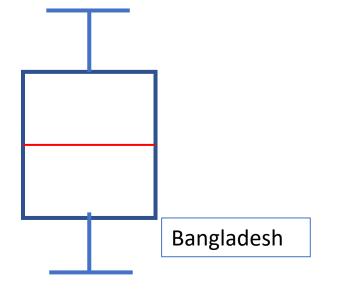




WIPO GII Ranking

Overall GII	Inst itut ion s	Hum an Capit al and rease arch	Infastru cture	Mar ket Sopi stica tion	Busi ness Sop histi cati on	Kno wle dge and Tech nolo gy Out puts	Crea tive Outp uts
106	108	128	86	92	126	92	88





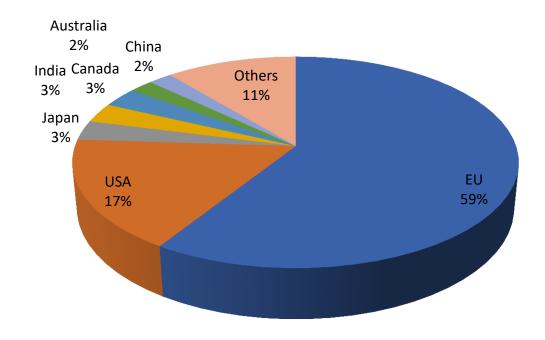
Preferential Market Access

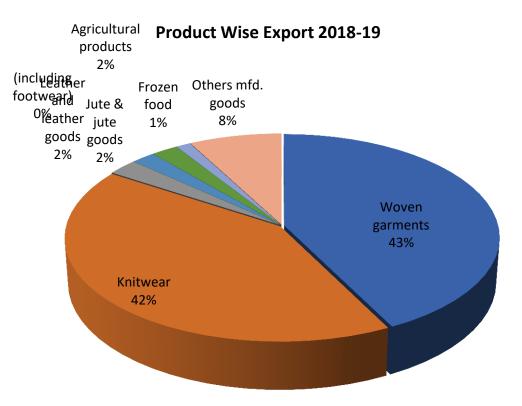


Bangladesh's Export

Market Concentration







Product Concentration

Export and Import of Bangladesh

Country	USD
US: United States	6,974,008,653
DE: Germany	5,953,507,565
GB: Great Britain	3,751 ,270,716
ES: Spain	2 ,343,988,443
FR: France	1,962,141,443
PL: Poland	1,503,636,885
IT: Italy	1,308,622,471
IN: INDIA	1,279,669,865
NL: Netherlands	1,277,443,990
JP: Japan	1,183,638,727
CA: Canada	1,164,008,084
DK: Denmark	861,783,609
AU: Australia	834,050,940
BE: Belgium	704,977,553
CN: China	680,657,905
RU: Russia	665,315,952
SE: Sweden	656,116,018
TR: Turkey	499,791,491
AE: United Arab Emi	495,851,426
BL: Bangladesh local	492,084,459
KR: Korean Republic	398,665,718
MY: Malaysia	306,574,426
SA: Saudi Arabia	261,123,118
CZ: Czech Republic	230,843,714

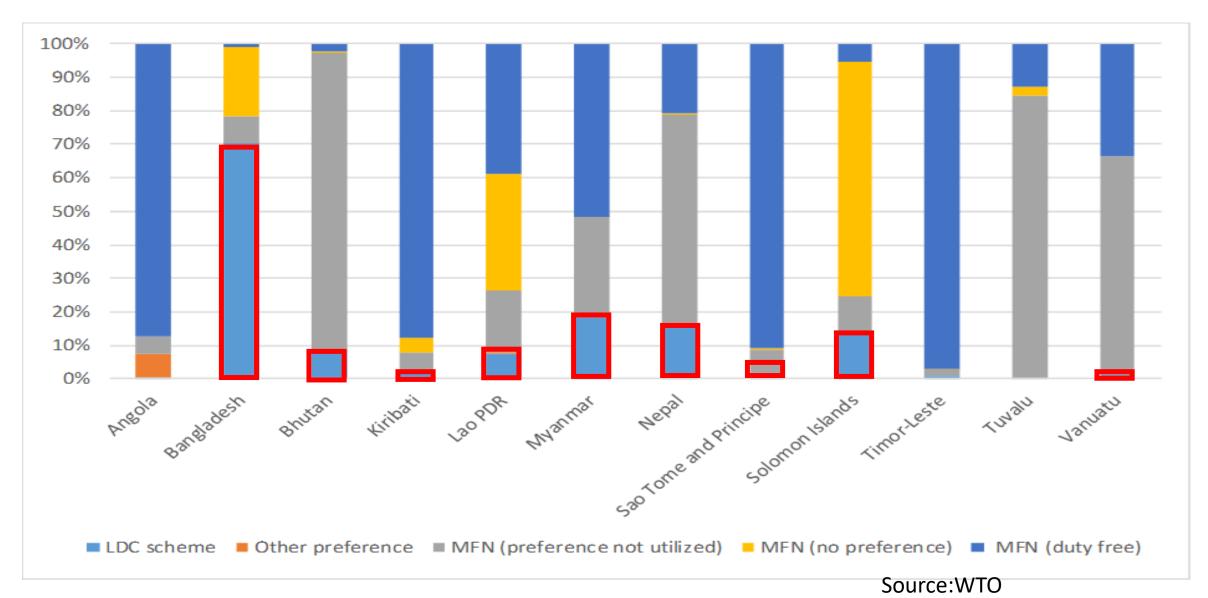


		In million US\$		
	Year	2020-2021	% of	
Sl.No.	Major Countries		Total	
1	China Peoples' Republic (P.R)	12925.2	25.3	
2	India	8593.5	16.9	
3	Singapore	2468.0	4.8	
2 3 4 5	United States of America (USA)	2268.2	4.4	
5	Japan	2001.2	3.9	
	Indonesia	1845.6	3.6	
6 7	Brazil	1738.2	3.4	
8	Malaysia	1573.5	3.1	
9	United Arab Emirates (UAE)	1325.9	2.6	
10	Korea, Republic of	1126.6	2.2	
11	Qatar	1021.0	2.0	
12	Canada	998.8	2.0	
13	Saudi Arabia	979.5	1.9	
14	Germany	795.9	1.6	
15	Thailand	765.4	1.5	
16	Australia	750.3	1.5	
17	Taiwan: Provance of China	735.6	1.4	
18	Vietnam	678.6	1.3	
19	Argentina	623.8	1.2	
20	Pakistan	502.7	1.0	
21	Other Countries	7270.1	14.3	
	Total	50987.6	100.0	

Source: EPB & Bangladesh Bank

Graduation Effects: Preferential Market Access

Utilization of Different Schemes



Innovation Status in Bangladesh

Massuladas Diffusion

ISO 9001 quality/bn PPP\$ GDP 119

Among 133 Countries		Knowledge Diffusion	
 Output Rank 	92	• IP receipts % of Trade 10	00
 Input Rank 	114	•	00
 R&D Ranking 	74	 Production and Export Complexity 	99
 QS University Ranking 	65	 High-tech Export % of trade 	04
ICT Innovation		• ICT Service Export %trade	84
 Mobile App 	69	100 0004 Li /I DDD¢ CDD 4	40

86

Online Creativity

Some Promises...

Knowledge impact		64 ●	
Labor productivity growth, %	4.2	6 ●◆	

Ecological sustainability	15.7	89
GDP/unit of energy use	19.7	10 ●◆

Credit	23.1	76
Finance for startups and scaleups [†]	n/a	n/a
Domestic credit to private sector, % GDP	39.0	82
Loans from microfinance institutions, % GDP	3.1	11 ●

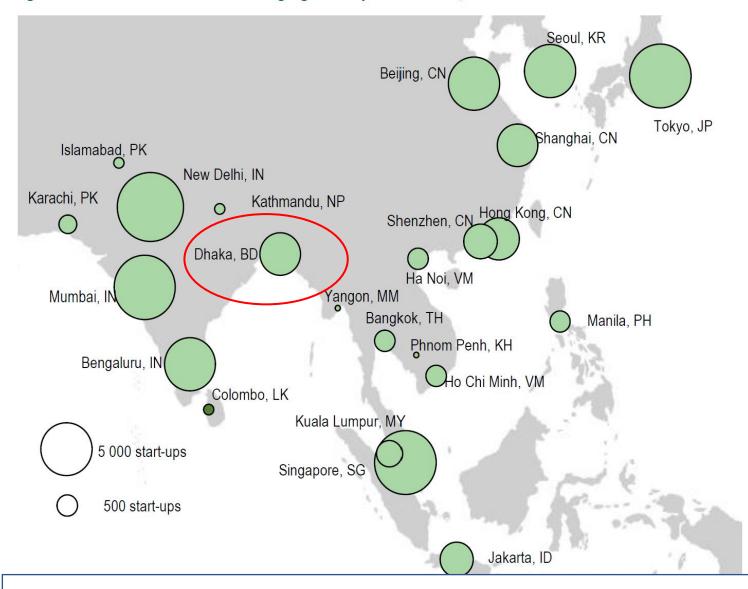


Trade, diversification and market scale		45.6	89
Applied tariff rate, weighted avg., %	0	7.5	116
Domestic industry diversification	0	66.6	84
Domestic market scale, bn PPP\$		1,476.9	24 ●◆

Online creativity	22.7	86
Top-level domains (TLDs)/th pop. 15–69	0.2	120
GitHub commits/mn pop. 15–69	2.9	97
Mobile app creation/bn PPP\$ GDP	65.0	69 ●

Start-up in Asia

Figure 1.5. Dhaka is one of the emerging start-up hub in Asia, 2022



Source: PTPR of Bangladesh

Future

Strengthening Investment climate to encourage FDI as well as domestic savings

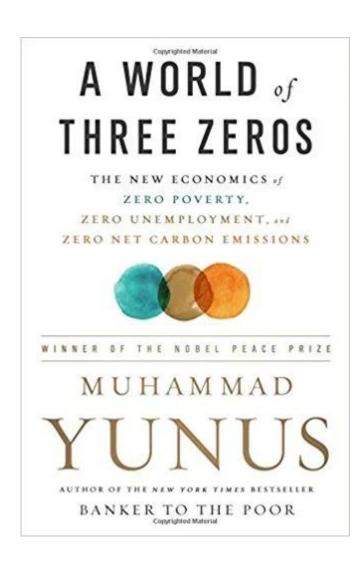
Reduce brain drain, idea drain and entrepreneur drain

Increasing Industry-academia collaboration

More contribution of public fund for R&D

Encourage private R&D through incentives and other policy measures

Implementation of the IP Laws



SDG Localization in line with the ideas of:

Zero Poverty
Zero Unemployment
Zero Net Carbon Emissions

